





DATA SHEET

LV 111-117-110



# Vane probe thermo-anemometer





**Airflow calculation** 



**Hold-min-max functions** 



Selection of units



**Automatic average** 

## **Features**

- Airflow calculation
- Airflow calculation with cone (LV 110/117)
- Automatic average
- Selection of units (air velocity, airflow and temperature)
- Affichage du minimum et du maximum
- Configurable auto shut-off
- Detection of flow direction (LV 110/117)
- Selection of the type of cone

# **Technical specifications**

Parameters	Accuracy**	Measuring range	Resolution
	<b>LV111 (Ø 14 mm):</b> from 0.8 to 3 m/s: $\pm 3\%$ of reading $\pm 0.1$ m/s From 3.1 to 25 m/s: $\pm 1\%$ of reading $\pm 0.3$ m/s	From 0.8 to 25 m/s	0.1 m/s
Air velocity	<b>LV110 (Ø 100 mm):</b> from 0.3 to 3 m/s: $\pm 3\%$ of reading $\pm 0.1$ m/s From 3.1 to 35 m/s: $\pm 1\%$ of reading $\pm 0.3$ m/s	From 0.3 to 35 m/s	0.01 m/s, 0.1 m/s
	LV 117 (Ø 70 mm): from 0.4 to 3 m/s: $\pm 3\%$ of reading $\pm 0.1$ m/s From 3.1 to 35 m/s: $\pm 1\%$ of reading $\pm 0.3$ m/s	From 0.4 to 35 m/s	0.1 m/s
<b>Airflow</b> All models	+3% of reading $+0.03$ y area (cm <sup>2</sup> )		1 m³/h
Temperature All models	$\pm 0.4$ % of reading $\pm 0.3$ °C	From -20 to +80 °C	0.1 °C

<sup>\*</sup>Except class 110 S which is supplied with adjustment certificate.

<sup>\*\*</sup>All the accuracies indicated in this technical datasheet were stated in laboratory conditions, and can be guaranteed for measurements carried out in the same conditions, or carried out with calibration compensation.

### **General features**

Measuring units	LV 111 - LV 117 - LV 110: m/s, fpm, km/h All models (airflow): m³/h, cfm, l/s, m³/s All models (temperature): °C, °F		
Measuring elements	Air velocity: Hall effect sensor Ambient temperature: NTC sensor		
Display	4 lines, LCD technology. Dimensions 50 x 36 mm. 2 lines of 5 digits with 7 segments (value) 2 lines of 5 digits with 16 segments (unit)		
Vane diameter	LV111: Ø 14 mm : LV117: Ø 70 mm LV110: Ø 100 mm		
Cable	Coiled, 0.45 m length, extension 2.4 m		
Housing	ABS, protection IP54		
Keypad	5 keys		
European directives	2014/30/EU EMC; 2014/35/EU Low Voltage; 2011/65/EU RoHS II; 2012/19/EU WEEE		
Power supply	4 batteries AAA LR03 1.5 V		
Battery life	58 hours(1)		
Ambience	Neutral gas		
Conditions of use (°C, %RH, m)	From 0 to $+50$ °C. In non condensing conditions. From 0 to 2000 m.		
Operating temperature (probe)	From 0 to +50 °C		
Storage temperature	From -20 to +80 °C		
Auto shut-off	Adjustable from 0 to 120 min		
Weight	390 g		

<sup>(1)</sup>Battery life given at 20 °C with alkaline batteries.

## **Operating principle**

## Air velocity: Hall effect sensor

Rotation of the vane probe leads to a circular magnet of 8 poles. A dual Hall effect sensor,

placed next to the magnet captures the signals of magnetic field polarity transition. The sensor signal is converted to electrical frequency and is proportional to the rotation velocity of the vane probe. Signal chronology allows to determine the rotation direction.

#### Thermometer: NTC probe

Negative temperature coefficient probes are thermistors with a resistance that decreases with temperature according to the equation below:

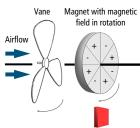
$$R_{TT} = R_{TT0} e^{-\frac{\alpha}{100} x (T_0 + 273.15)^2 x (\frac{1}{T + 273.5} - \frac{1}{T_0 + 273.5}))}$$

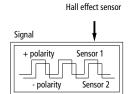
RT = resistance sensor value at temperature T

 $R(T_0)$  = resistance sensor value at reference temperature  $T_0$ 

T and T<sub>o</sub> in °C

 $\alpha$  and  $\tilde{T_0}$  sensor specific constants

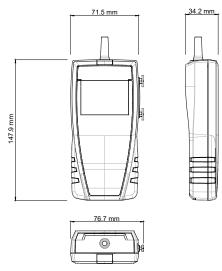




#### Maintenance

We carry out calibration, adjustment and maintenance of your instruments to guarantee a constant level of quality of your measurements. As part of Quality Assurance Standards, we recommend you to carry out a yearly checking.

## Dimensions (in mm)



#### Kit content

Designation	Sales reference	Description
LV 110	24625	Ø 100 mm vane probe thermo-an- emometer with calibration certifi- cate and soft transport case
LV 110 S	24726	Ø 100 mm vane probe thermo-an- emometer with adjustment certifi- cate and soft transport case
LV 111	24623	Ø 14 mm vane probe thermo-an- emometer with calibration certifi- cate and soft transport case
LV 111 S	24724	Ø 14 mm vane probe thermo-ane- mometer with adjustment certifi- cate and soft transport case
LV 117	24624	Ø 70 mm vane probe thermo-an- emometer with calibration certifi- cate and soft transport case
LV 117 S	24725	Ø 70 mm vane probe thermo-ane- mometer with adjustment certifi- cate and soft transport case

# **Certificates**

Calibration certificate: A calibration is a comparison of the values of the instrument with those of a standard to determine a measurement error with an associated calibration uncertainty. A calibration certificate guarantees the traceability of measurements to national standards.

**Adjustment certificate:** An adjustment certificate is a document that ensures the conformity of the device with the tolerances of the data sheet. It ensures that the device has followed the manufacturing process.

# Accessories

	Designation	Sales reference	Description
	CQ 15	24633	Magnetic protective housing
	RTE	24632	Telescopic extension, 1 m length, with index at ±90°
	Si-K25	28111	Round airflow cone (Ø 260 mm, airflow: 10 to 400 m³/h)
	Si-K85	28112	Square airflow cone (350 x 350 mm, airflow: 10 to 400 m <sup>3</sup> /h)
	MT 51	24636	ABS transport case
	ST 110	24635	Soft transport case

