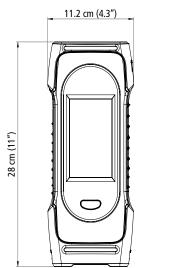
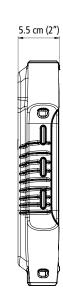
# 🕥 sauermann<sup>®</sup>



- Ergonomic, light weight, & durable design
- Data management with automatic logging & report creation
- Predictive maintenance with estimated sensor life & calibration reminders
- One touch pump On/Off with purge
- PC software with wireless and USB connectivity
- Auto pump cut-off for high CO levels
- Graphical data display
- Customizable gas analysis screen

#### Dimensions





Google Play and the Google Play logo are trademarks of Google LLC. App Store is a service mark of Apple Inc.

# SI-CA 230

# Gas Analyzer for Emissions Monitoring of Boiler, **Engine, & Other Combustion Applications**

## Accurate / Reliable / Robust / Innovative

Up to Six Gas Sensors. Can inlcude O<sub>2</sub>, CO, NO, Low NO, NO<sub>2</sub>, Low NO<sub>2</sub>, SO<sub>2</sub>, Low SO<sub>2</sub>,

CO Dilution auto-range with measurements to 50,000 ppm

Large Color Touch Screen

Total NOx & Low NOx Capable

iOS and Android Mobile Apps Real-Time Display & Control

**Field Replaceable Pre-Calibrated Sensors** 

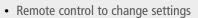
• Sample conditioning unit for low NOx & high moisture applications

- Stack gas velocity with Pitot tube
- Draft & differential pressure measurements
- Emissions values adjusted for reference O<sub>2</sub>
- CO & CO, Monitoring in Ambient Air
- · Hose extensions for tall & difficult to reach stacks
- Wireless Printer
- Protective rubber holster
- · Maintenance contracts and extended warranties available



#### Apps and software

- Free apps for iOS & Android mobile devices
- PC software with USB & wireless connectivity
- Fast, easy wireless connection
- Remote live view of combustion analysis data as list or graph



- Data saving, including automatic logging
- Report creation in PDF, CSV (for Excel) and XML formats
- Databases for customers, operators, & equipment



Graph view



Data view

Download app

#### Example of analyzer screens

🖒 Gas analysi	ऽ Q Q ≡	🖒 Gas analys	sis =
NAT	URAL GAS	02 <b>4.23</b> %	CO 10 ppm
02	<b>4.23</b> %	4.23 %	10 ppm
CO	140 ppm	8	
Eff.	82.9 %	7	
CO2	<b>500</b> ppm	5	
T-gas	<b>374</b> °F	4	
F-air	<b>79.3</b> °F	3	
Excess air	21.4 %	2	
NO	16.2 ppm	0	3 4 5

#### Si-CA 230 kit content

- Si-CA 230 analyzer
- O<sub>2</sub> & CO gas sensors (other gas sensors available, see Optional accessories)
- CO Dilution Auto-Range to 50,000 ppm
- Protective rubber holster
- 300 mm flue gas probe with 3 m dual hose (other probe lengths available)
- Water trap with filter
- AC power supply / charger
- USB cable
- Mobile app & PC software
- Internal wireless
  communication module
- Carrying case
  - Quick Start Guide
  - Calibration certificate



### Parameter specifications

Parameter	Sensor	Measuring range	Resolution	Accuracy <sup>(1)</sup>	Response time
0,	Electrochemical	0 to 25%	0.01%	±0.2% vol	T <sub>90</sub> < 30 s
CO (H <sub>2</sub> comp.)	Electrochemical	0 to 10,000 ppm	1 ppm	±8 ppm < 160 ppm ±5% rdg up to 2000 ppm ±10% rdg > 2000 ppm	$T_{_{90}} < 40 \text{ s}$
CO (with dilution)	Electrochemical	100 to 50,000 ppm	1 ppm	±10% rdg	$T_{_{90}} < 40 \ s$
CO <sub>2</sub>	Calculated	0 to 99.9%	0.1%	-	-
NO	Electrochemical	0 to 5000 ppm	1 ppm	$\pm 5 \text{ ppm} < 100 \text{ ppm} \\ \pm 5\% \text{ rdg} > 100 \text{ ppm}$	$T_{_{90}} < 40 \ s$
Low NO	Electrochemical	0 to 300 ppm	0.1 ppm	$\pm 1.5 \text{ ppm} < 30 \text{ ppm}$ $\pm 5 \% \text{ rdg} > 30 \text{ ppm}$	$T_{_{90}} < 40 \ s$
NO <sub>2</sub>	Electrochemical	0 to 1000 ppm	1 ppm	$\pm 5 \text{ ppm} < 100 \text{ ppm}$ $\pm 5 \% \text{ rdg} > 100 \text{ ppm}$	T <sub>60</sub> < 60 s
Low NO <sub>2</sub>	Electrochemical	0 to 100 ppm	0.1 ppm	$\pm 1.5 \text{ ppm} < 30 \text{ ppm}$ $\pm 5\% \text{ rdg} > 30 \text{ ppm}$	T <sub>60</sub> < 60 s
NOx	Calculated	0 to 7500 ppm	1 ppm	-	-
Low NOx	Calculated	0 to 450 ppm	0.1 ppm	-	
50 <sub>2</sub>	Electrochemical	0 to 5000 ppm	1 ppm	±5 ppm < 100 ppm ±5% rdg > 100 ppm	T <sub>60</sub> < 30 s
Low SO <sub>2</sub>	Electrochemical	0 to 100 ppm	0.1 ppm	±1.5 ppm < 30 ppm ±5% rdg > 30 ppm	T <sub>60</sub> < 30 s
CxHy (HC)	Pellistor	0 to 5%	0.01%	$\pm$ 5% full scale	T <sub>90</sub> < 40 s
H <sub>2</sub> S	Electrochemical	0 to 500 ppm	0.1 ppm	$\pm 5 \text{ ppm} < 100 \text{ ppm} \\ \pm 5\% \text{ rdg} > 100 \text{ ppm}$	T <sub>60</sub> < 35 s
Flue temperature	ТсК	-20 to +1250 °C -4 to +2282 °F	0.1 °C 0.1 °F	$\pm 2$ °C or $\pm 0.5\%$ rdg <sup>(2)</sup> $\pm 3.6$ °F or $\pm 0.5\%$ rdg <sup>(2)</sup>	-
Air temperature	NTC or TcK	-20 to +120 °C -4 to +248 °F	0.1 °C 0.1 °F	±2 °C ±3.6 °F	-
	Pt100	-40 to 250 °C -40 to 482 °F	0.1 °C 0.1 °F	$\pm$ (0.3% rdg $\pm$ 0.25) °C -40°F to 32 °F: $\pm$ (-0.3% rdg +0.6) °F 32°F to 482 °F: $\pm$ (0.3% rdg +0.4) °F	-
Differential temperature	Calculated	0 to 1250 °C 0 to 2282 °F	0.1 °C 0.1 °F	-	-
Pressure/Draft	Semiconductor	-200 to +200 mbar -80 to +80 inH <sub>2</sub> O	0.01 mbar 0.001 inH <sub>2</sub> O	$\pm 1\%$ rdg $\pm 0.03$ mbar $\pm 1\%$ rdg $\pm 0.012$ inH <sub>2</sub> O	-
High accuracy draft	Semiconductor	500 Pa	0.1 Pa	$\pm 0.5$ Pa < 10 Pa $\pm 3$ Pa up to 150 Pa $\pm 1\%$ rdg $\pm 1.5$ Pa > 150 Pa	
Excess air	Calculated	0 to 999%	1%	-	-
Efficiency	Calculated	0 to 100% (Gross/ HHV <sup>(3)</sup> )	0.1%	-	-
Efficiency (condensation)	Calculated	0 to 125% (Net/ LHV <sup>(4)</sup> )	0.1%	-	-
Stack Gas velocity	Calculated	0 to 99 m/s 0 to 19,500 fpm	0.1 m/s 1 fpm	-	

<sup>(1)</sup>All accuracies indicated in this document were stated in laboratory conditions at 20 °C (68 °F) and can be guaranteed for measurement carried out in the same conditions.

<sup>(2)</sup>Accuracy given for the analyzer only. <sup>(3)</sup>For Higher Heating Value / <sup>(4)</sup>For Lower Heating Value

#### **General features**

Dimensions	28 x 11.2 x 5.5 cm (11 x 4.3 x 2")
Weight	825 g (30 oz)
Display	Color Touch Screen with Graphing; Size: 480 x 272 pixels
Keypad	1 On-Off key
Material	ABS-PC
Protection	IP42
Connection	- Wireless: class 2 range, range frequency from 2402 MHz to 2480 MHz with a transmit power of 1 dBm. Range up to 15 m (50 ft), depending on smartphone radio strength. Minimum required versions: Android 8.0, iOS 12.4, BLE 4.0 Low Energy - USB
Power supply	Rechargeable battery, USB power supply Li-Ion 5100 mA/h 3.6 V battery / Power supply voltage of the mains unit: 100-240 Vac, 50-60 Hz Mains unit: 5 Vdc/2A
Battery	Battery life > 8 h; Charging time: Fully charge: < 6.5 h; 50%: < 2.5 h
Memory	Internal memory up to 2000 tests
Environmental conditions of use	Temperature: from -5 to 45 °C (23 to 113 °F), Hygrometry: in non-condensing conditions (< 85% RH) Maximum altitude: 2000 m (6561')
Storage temperature	From -20 to 50 °C (-4 to 122 °F)
Languages	English, French, German, Spanish, Italian, Portuguese, Chinese
European Union Direc- tives	2014/53/EU (RED); 2015/863 EU (RoHS 3)
Regulations	EN 50379-1 and EN 50379-2; UNI 7129; UNI 11137; UNI 10389; UNI 10845; UL & cUL Certification; BS 7967:2015; BS EN 50543:2011; UNE 60670-10; ES.02173.ES; TÜV SÜD Certification

#### **Optional accessories\***

Part number	Description	Illustration
27520 (NO) 27521 (Low NO)	NO or Low NO sensor for NOx	
27526 (NO <sub>2</sub> ) 27527 (Low NO <sub>2</sub> )	$NO_2$ or Low $NO_2$ sensor	
27528 (SO <sub>2</sub> ) 27529 (Low SO <sub>2</sub> )	$SO_2$ or Low $SO_2$ sensor	
27530	CxHy sensor	
27531	H <sub>2</sub> S sensor	
27532 (180 mm) 27533 (300 mm) 27534 (750 mm) 27535 (1 m) 27536 (1.5 m)	180, 300 and 750 mm and 1 m and 1.5 m probes available	
27936	180 mm flexible probe	E ser le
27544	Draft probe	
24646	Smart air temperature probe with 2 m cable	
27865	Pt100 temperature probe	
27547	CO ambient probe	
27548	CO <sub>2</sub> ambient probe	
27546	Remote wireless printer	
27537	3 m dual hose extension	
27538	Differential pressure hose kit	

Part number	Description	Illustration
11994	Manual smoke pump kit	J
26811	SCU (Sample Conditioning Unit)	

#### **Ordering Information**

All kits includ the following: a 300 mm probe rated to 800 °C (1472 °F) with 3 m dual hose, an ABS hard plastic carrying case, a rubber holster, a water trap with filter, a charger with plug set, a USB cable, a quick start guide and a calibration certificate

ltem #	Reference	Description
Si-CA 230-2	27522	Si-CA 230 Analyzer includes two gas sensors (O <sub>2</sub> , CO),
Si-CA 230-3N	27597	Si-CA 230 Analyzer includes three gas sensors (O <sub>2</sub> , CO, NO)
Si-CA 230-3NL	27598	Si-CA 230 Analyzer includes three gas sensors (O <sub>2</sub> , CO, Low NO)
Si-CA 230-4ND	27599	Si-CA 230 Analyzer includes four gas sensors (O <sub>2</sub> , CO, NO, NO <sub>2</sub> )
Si-CA 230-4NS	27600	Si-CA 230 Analyzer includes four gas sensors (O <sub>2</sub> , CO, NO, SO <sub>2</sub> )
Si-CA 230-4NC	27601	Si-CA 230 Analyzer includes four gas sensors (O <sub>2</sub> , CO, NO, CxHy)
Si-CA 230-4NLDL	27602	Si-CA 230 Analyzer includes four gas sensors ( $O_2$ , CO, Low NO, Low $NO_2$ )
Si-CA 230-4NLSL	27603	Si-CA 230 Analyzer includes four gas sensors ( $O_2$ , CO, Low NO, Low SO <sub>2</sub> )
Si-CA 230-5NDS	27604	Si-CA 230 Analyzer includes five gas sensors ( $O_2$ , CO, NO, $NO_2$ , SO <sub>2</sub> )
Si-CA 230-5NDC	27605	Si-CA 230 Analyzer includes five gas sensors (O <sub>2</sub> , CO, NO, NO <sub>2</sub> , CxHy)
Si-CA 230-5NSC	27606	Si-CA 230 Analyzer includes five gas sensors (O <sub>2</sub> , CO, NO, SO <sub>2</sub> , CxHy)
Si-CA 230-5NSH	27607	Si-CA 230 Analyzer includes five gas sensors ( $O_2$ , CO, NO, S $O_2$ , $H_2$ S)
Si-CA 230-5NLDLSL	27608	Si-CA 230 Analyzer includes five gas sensors ( $O_2$ , CO, Low NO, Low $NO_2$ , Low $SO_2$ )
Si-CA 230-6NDSC	27609	Si-CA 230 Analyzer includes six gas sensors (O <sub>2</sub> , CO, NO, NO <sub>2</sub> , SO <sub>2</sub> , CxHy)
Si-CA 230-6NLDLSLH	27611	Si-CA 230 Analyzer includes six gas sensors ( $O_2$ , CO, Low NO, Low NO <sub>2</sub> , Low SO <sub>2</sub> , H <sub>2</sub> S)

#### Maintenance

We carry out calibration, adjustment and maintenance of your devices to guarantee a consistent and accurate level of quality of your measurements. As part of Quality Assurance Standards, we recommend annual recalibration and maintenance check-up.

#### Warranty

Devices have 2-year guarantee against any manufacturing defect (return to our After-Sales Service required for appraisal).



CE 🗵